

# Mission Agency Perspective on Assessing Research Value and Impact

Presentation to the Government-University-Industry
Research Roundtable
June 28, 2017

Julie Carruthers, Ph.D.

Senior Science and Technology Advisor DOE Office of Science julie.carruthers@science.doe.gov

### **DOE** mission

The mission of the Department of Energy is to enhance U.S. security and economic growth through transformative science, technology innovation, and market solutions to meet our energy, nuclear security, and environmental challenges.\*






### Department of Energy Mission Areas

#### **Science**











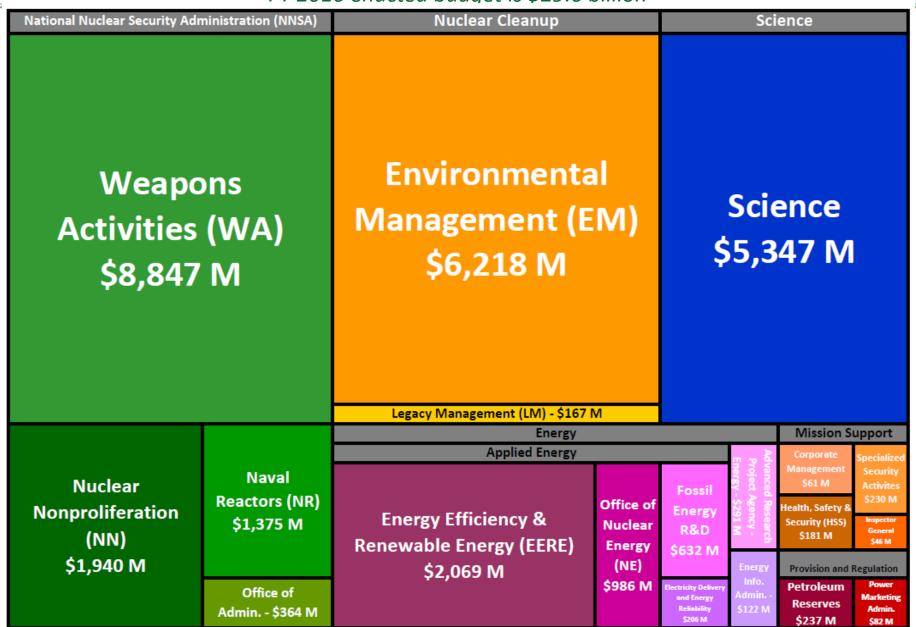
**Nuclear Safety and Security** 

**Environmental Cleanup** 



### The DOE Portfolio

FY 2016 enacted budget is \$29.6 billion



<sup>\*</sup> Representation does not include - \$199 M for All Other DOE

### DOE Office of Science Research Portfolio\*

#### **Basic Energy Sciences**

• Understanding, predicting, and ultimately controlling matter and energy at the electronic, atomic, and molecular levels

# Advanced Scientific Computing Research

• Extending the frontiers of science through world leading computational science, supercomputers, and networking

# Biological and Environmental Research

• Understanding complex biological and environmental systems

#### **Fusion Energy Sciences**

• Studying matter at very high temperatures and densities and the scientific foundations for fusion

#### High Energy Physics

 Exploring the elementary constituents of matter and energy, the interactions between them, and the nature of space and time

#### **Nuclear Physics**

 Discovering, exploring, and understanding all forms of nuclear matter

FY 2016 28 user facilities 33,000 users




















































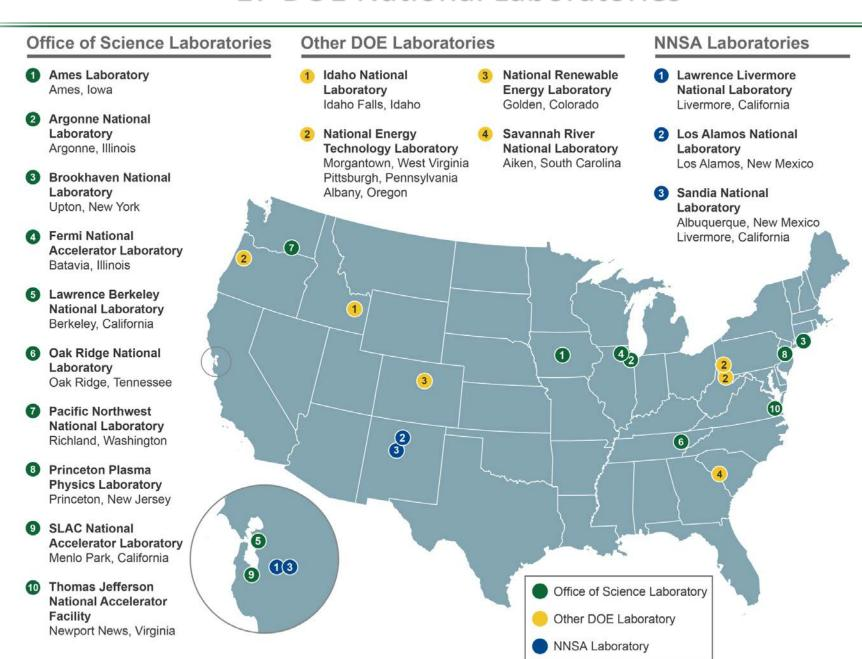








### 17 DOE National Laboratories



# DOE Office Mission-Specific Responsibilities

To understand how DOE assesses impact of its R&D investments, one must understand the mission specific responsibilities

#### **Science Mission Responsibilities:**\*

- Deliver results on the science mission.
- Steward whole fields of science for the U.S.
- Support basic research to enable breakthroughs that advance other DOE mission areas.
- Provide enabling scientific capabilities for U.S. researchers (instrumentation and open-access user facilities).
- Disseminate research results.
- Manage effective research programs and projects.
- Effectively steward 10 DOE labs.

#### **Energy Mission Responsibilities:**\*

- Deliver results on the energy mission.
- Advance techno-economic goals for energy technologies (technical and cost milestones).
- Support applied R&D where DOE has unique capabilities or technology is too far from market realization.
- Transition breakthroughs to the private sector for commercialization.
- Develop efficiency standards.
- Energy security.
- Manage effective R&D programs and projects.
- Effectively steward 3 DOE labs.



### **Desired Outcomes from R&D**

The desired outcomes and impacts from DOE R&D investments depend on where you sit within DOE.

#### **Basic Science Programs**

- New, transformative scientific discoveries
- Advance fields of basic research
- Enable new fields of basic research
- New knowledge leads to predictive understanding and/or reduced uncertainty
- Creation of next-generation enabling scientific tools (instrumentation, openaccess user facilities, software)
- Train the next generation of scientists and engineers
- Maintain scientific leadership in the U.S.

#### **Applied Energy Technology Programs**\*

- Commercialized technologies, products, processes
- Knowledge diffusion
- Reduced energy costs
- Reduced energy use
- Growth in market share of new and clean energy technologies
- Reduced environmental impacts
- Economic return on investment supporting domestic economic growth
- Train students and workers for careers in energy



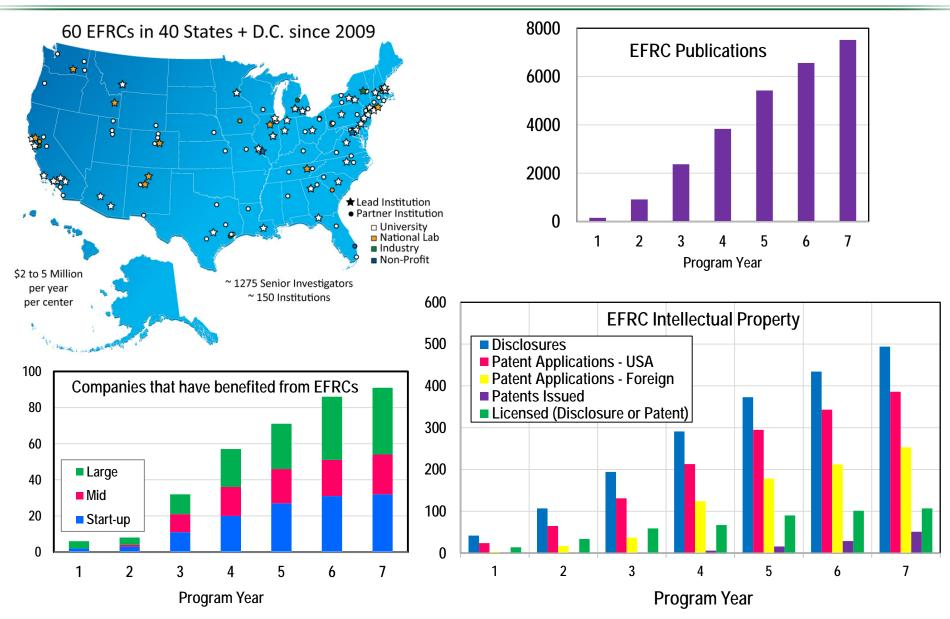
# Outcomes, Outputs, Program Activities

#### Basic Science Programs – Scientific field focused

Desired Outcomes	Outputs/Measures	Program Activities
<ul> <li>New, transformative scientific discoveries</li> <li>New knowledge leads to predictive understanding and/or reduced uncertainty</li> <li>Advance fields of basic research</li> <li>Enable new fields of basic research</li> <li>Created next-generation enabling scientific tools (instrumentation and openaccess user facilities)</li> <li>Train the next generation of scientists and engineers</li> <li>Maintain scientific leadership in</li> </ul>	<ul> <li>Peer-reviewed Publications (research and facilities) and citations; conference proc.</li> <li>Public datasets; dataset usage</li> <li>Open source software</li> <li>Facility usage/over subscription of facilities</li> <li>Awards, prizes, honors (national &amp; international)</li> <li>students trained, PhDs obtained</li> <li>Inventions, patents, licenses, spin-off companies</li> <li>Program-specific (e.g. Early Career)</li> </ul>	<ul> <li>Track outputs (both at the PM/award, subprogram or program office level)</li> <li>Peer review of portfolios and facilities (annual or triennial)</li> <li>Annual PI meetings</li> <li>FACA Assessments</li> <li>Committee of Visitor (COV) Reviews</li> <li>"3-column charts" (basicapplied-industry)</li> <li>NAS/ decadal studies</li> <li>Modernize electronic Business systems</li> <li>Facility User Statistics</li> </ul>
the U.S.		■ PAGES – public access

### **Energy Frontier Research Centers**

Original 60 EFRC (2009-2015)



Website: <a href="http://science.energy.gov/bes/efrc/">http://science.energy.gov/bes/efrc/</a>

## **Outcomes and Outputs**

#### Applied Energy Technology Programs – Technology & Portfolio Focused

Desired Outcomes	Outputs/Measures
<ul> <li>Commercialized technologies, products, processes</li> </ul>	<ul> <li>Knowledge created (publications, patents, licensing)</li> </ul>
<ul><li>Knowledge diffusion</li></ul>	<ul> <li>Established public-private partnerships</li> </ul>
<ul><li>Reduced energy costs</li><li>Reduced energy use</li></ul>	<ul> <li>Achievement of techno-economic milestones</li> </ul>
<ul> <li>Growth in market share of new and clean energy technologies</li> </ul>	<ul> <li>Validated new technologies under real- world conditions</li> </ul>
<ul> <li>Reduced environmental impacts</li> <li>Economic return on investment supporting domestic economic growth</li> <li>Train students and workers for careers</li> </ul>	<ul> <li>Funded-partner achievements         (commercialized technology, growth in market share, sales, royalties)</li> <li>Energy produced and/or installed</li> </ul>
in energy	<ul><li>Reduced waste</li></ul>

# **EERE Retrospective Impact Evaluation Studies**

Since 2010, the Office of Energy Efficiency and Renewable Energy (EERE) has commissioned five R&D impact evaluation studies to answer the question about economic return on investment (ROI) in energy R&D. Independent evaluators use a rigorous counterfactual analysis method to help address the question:

"Would today's commercialized technologies likely have happened at the same time, and with the same scope and scale, without EERE's efforts?"

The five studies were conducted by independent professional evaluators and economists, covering about one-third of EERE's total R&D investments over the period 1976 to 2012 for solar photovoltaic energy systems, wind energy, vehicle combustion engine, advanced battery technologies for electric-drive vehicles, and geothermal technology R&D.

**Conclusion:** The combined results of these studies show that the total EERE taxpayer investment of \$12 billion (inflation-adjusted 2013 dollars) for the R&D investments evaluated has already yielded an estimated net economic benefit to the United States of more than \$230 billion, with an overall annual rate of return on investment of more than 20%.

For Reports: <a href="https://energy.gov/eere/analysis/strategic-priorities-and-impact-analysis-publications">https://energy.gov/eere/analysis/strategic-priorities-and-impact-analysis-publications</a>

For Methodology: <a href="https://energy.gov/sites/prod/files/2015/05/f22/evaluating\_realized\_rd\_mpacts\_9-22-14.pdf">https://energy.gov/sites/prod/files/2015/05/f22/evaluating\_realized\_rd\_mpacts\_9-22-14.pdf</a>



### DOE National Labs Address Multidisciplinary S&T Challenges

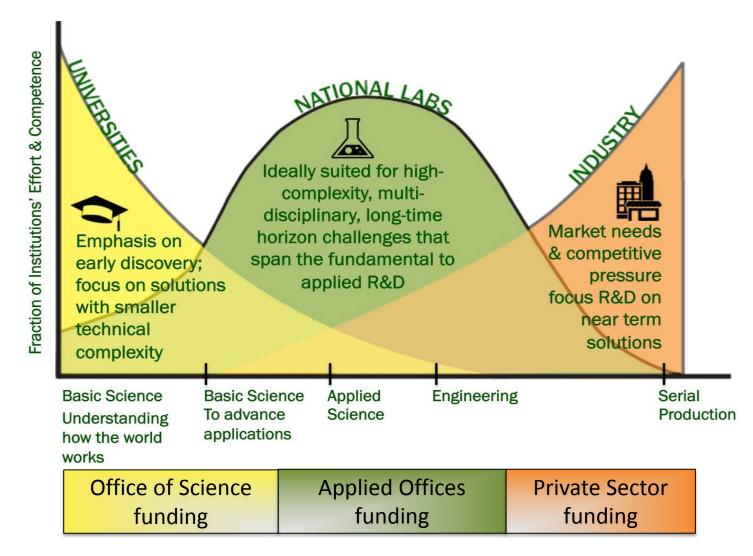


Figure: National Laboratory Directors Council



## DOE Laboratory: Institutional Perspective Example

### Relevant Measures for Assessing Performance at the Institutional Level\*

- How prepared is the organization to meet its mission?
- What are the quality outputs of the R&D organization?
- What is the impact of the R&D that was performed?

Preparedness Indicators	S&T Quality	S&T Impact
<ul> <li>Core technical capabilities         (areas of core S&amp;T strength)</li> <li>Project portfolios (projects &amp; programs, alignment, potential for growth)</li> <li>Distinctive assets (facilities, capital equipment)</li> <li>Human capital readiness (staff alignment, recruitment, succession planning)</li> </ul>	<ul> <li>Peer Review (external S&amp;T or operations reviews, successful funding proposals)</li> <li>Bibliometrics (publications and citations)</li> <li>IP and tech transfer (disclosures, patents, patent citations, CRADAs, licenses, start-up companies)</li> <li>External honors and awards</li> </ul>	<ul> <li>Science &amp; technology advances (resolved critical scientific challenge, deployed innovative solutions)</li> <li>Thought leadership (staff lead the communities)</li> <li>Economic benefits (economic impact of products, regional economic impacts)</li> </ul>
<ul> <li>Partnerships &amp; collaborations (universities, industry, other DOE labs)</li> </ul>	(society officers, advisory panels, elected membership, R&D 100, FLC awards)	<ul> <li>Trained students and scientists</li> </ul>

# Agency Challenges to Tracking Impact

- Volume of data collection involved, from multiple sources, much of it not currently easily digitally accessible
- Funding attribution (groups funded from multiple sources)
- Inconsistent citations for new, "1st class" research products (datasets, software)
- Growing interdisciplinary nature of science (e.g. computation and big data)
- Long-lead time for results from basic research
- Efforts largely ignore the benefit of failure
- Modernizing electronic business systems takes time; IT evolves faster
- Quality of historic data varies and requires checking
- External retrospective assessments require additional resources
- Changing agency and administration priorities
- Changing market drivers



# Background

### Relationship between DOE R&D Offices and w/ Industry

DOE Offices fund competitive R&D at >350 universities, 17 DOE national labs, and industry.

